



Consumer Council for Water PR19 – Draft Determination Research Phase 2 – Summary Reports

Executive Summary – Anglian Water

509 Anglian Water customers were interviewed, 59 face to face via Computer Assisted Personal Interview (CAPI) and 450 online interviews. Fieldwork dates ran from 6th August – 16th September 2019. Data was weighted in order to reflect the population of the Anglian Water customer base. All bill amounts shown to customers included forecast inflation. Customers were initially asked about the proposed change in the bill (uninformed responses), before being given information about the proposed service changes to consider alongside the bill change (informed responses).

In terms of the total bill change:

- Acceptability falls by 1% from 87% for uninformed responses to 86% for informed (although this is not significant);
- Acceptability generally increases with age across both informed and uninformed levels.
 - However, at the informed level, 16-29s are more likely to find the proposed bill unacceptable with a 7pt decrease and 75+ customers increase their likelihood to accept the bill.
- Just over three-quarters (77%) find the bill range for performance incentives acceptable.

Summary of methodology

A quantitative approach was adopted, with the majority of interviews conducted via an online survey. Additional interviews were conducted face to face using Computer Assisted Personal Interviews (CAPI). The online interviews, collected via panel providers, were used to get a representative sample of customers within the Anglian Water region. CAPI interviews were then conducted to ensure that the 'offline' population were also represented in the sample mix. Data were weighted to match the customer profile of Anglian Water.

A full breakdown of sample groups is shown at the end of this report (page 9) and the questionnaire and showcards on the following pages.



PR19 Draft Determination Research

Anglian Water: summary

Interviews: 509

Online: 450 (88%) CAPI: 59 (12%)





Uninformed acceptability (total change): **87**%

Informed acceptability (total change):

86%

Uninformed acceptability (total change): demographics	% acceptable	
Age		
16-29	86%	
30-44	84%	
45-59	86%	
60-74	89%	
75+	89%	
Household income		
Up to £20,000	82%	
£20,000 - £29,999	91%	
£30,000 - £39,999	90%	
£40,000 - £49,999	89%	
£50,000 - £74,999	81%	
£75,000+	96%	
Metered status		
Metered	90%	
Unmetered	73%	
Priority Services Registe	er	
On Priority Services Register	80%	
Not on Priority Services Register	88%	

Informed acceptability (total change): demographics	% acceptable (%pt. change vs. uninformed)		
Age			
16-29	79% (-7)		
30-44	84% (0)		
45-59	83% (-1)		
60-74	90% (+1)		
75+	91% (+2)		
Household income			
Up to £20,000	81% (-1)		
£20,000 - £29,999	91% (0)		
£30,000 - £39,999	86% (-4)		
£40,000 - £49,999	93% (+4)		
£50,000 - £74,999	88% (+7)		
£75,000+	96% (0)		
Metered status			
Metered	88% (-2)		
Unmetered	77% (+4)		
Priority Services Registe	r		
On Priority Services Register	71% (-9)		
Not on Priority Services Register	88% (0)		

Summary of findings:



- 1: 30-44s are least likely to find the proposed bill acceptable at the uninformed level, and don't tend to change their attitudes once informed. 16-29's are more likely to find the proposed bill unacceptable once informed, whereas 75+ maintains a high acceptability.
- 2: Acceptability generally rises in-line with income, especially at informed level with higher incomes being more likely to accept the proposed bill. Those with an income of £20,000 £29,999 maintain a high likeliness to accept the bill at both levels whereas, acceptability of those with an income of up to £20,000 remains fairly low.
- 3: Unmetered customers acceptability increases at informed level whereas, metered decreases despite keeping a higher overall acceptability.
- 4: Those on the Priority Services Register are less likely to find the proposed bill acceptable, especially once informed.

	Proportion for Anglian	Range for WaSCs	Average percentage for all WaSCs	Average percentage for England	Average percentage for Wales
	C	ore indicator	S		
Uninformed acceptability of bill change 2019 – 2020	83%	75% - 90%	83%	82%	88%
Uninformed acceptability (yearly from 2020 to 2025 change)	87%	72% - 88%	84%	84%	84%
Uninformed acceptability (total bill change 2020 to 2025)	87%	74% - 90%	86%	86%	86%
Informed acceptability (proposed plan and costs for water services)	90%	67% - 90%	85%	84%	87%
Informed acceptability (proposed plan and costs for sewerage service)	88%	77% - 89%	86%	86%	84%
Informed acceptability (combined plan)*	86%	72% - 90%	84%	84%	86%
Acceptability (bill range for performance incentives)	77%	63% - 77%	72%	72%	73%
		Affordability			
Affordability of current water and sewerage charges (% agree)	71%	49% - 71%	63%	63%	64%
Affordability of proposed water and sewerage charges (% agree)	78%	55% - 80%	73%	73%	72%
		Cost of living			
Changes in inflation aren't a particular concern for me (% agree)	26%	15% - 29%	24%	25%	22%

It's hard to predict what level inflation is going to reach in the next few years (% agree)	84%	77% - 84%	81%	81%	81%
Generally, my income doesn't keep up with changes in inflation (% agree)	54%	34% - 66%	59%	60%	49%
I accept that all my household bills automatically include inflation (% agree)	74%	67% - 77%	73%	72%	73%
I don't think about the effect of inflation on my bills (% agree)	31%	40% - 64%	31%	44%	49%
I know that all of my bills change by inflation over time (% agree)	88%	78% - 90%	86%	86%	87%
Likelihood of household income keeping up with changes in inflation over the next 5 years (% likely)	46%	31% - 46%	38%	38%	39%
Water meters					
Metered (%) - Asked for the meter	22%	5% - 30%	21%	22%	16%
Metered (%) - Had no choice	57%	21% - 62%	38%	40%	25%
Unmetered (%)	17%	17% - 67%	38%	36%	56%

^{*}Customer services and other targeted services are also part of the plan

Top reasons for finding proposed bills acceptable / unacceptable:

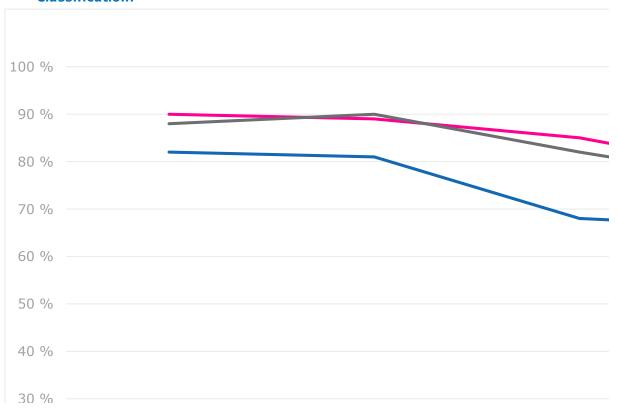
Top reasons for finding aspects of proposed bill change acceptable		
Informed acceptability: water	services	
Because of the price decreases	31%	
I support what they are trying to do in the long term	31%	
The company provides a good service now and it looks as if it will continue	27%	
Informed acceptability: sewerage services		
I support what they are trying to do in the long term	35%	
Because of the price decreases	26%	
Their plans seem to focus on the right things	26%	
Informed acceptability: combined plan		
I support what they are trying to do in the long term	36%	
The plan is good value for money	30%	
There is little or no change to my bill	30%	

Top reasons for finding aspects of proposed bill change unacceptable		
Informed acceptability: water	services	
Already too expensive / it will still be too expensive	30%	
Companies should pay for service improvements out of their profits	30%	
Company profits too high	28%	
Informed acceptability: sewerage services		
Already too expensive / it will still be too expensive	31%	
Because of the price increases	25%	
Company profits are too high already	25%	
Informed acceptability: combi	ned plan	
Company profits too high already	41%	
Already too expensive / it will still be too expensive	39%	
I expect better improvements for these prices	17%	

Bill range for performance incentives			
It's good that the bill can reflect the level of service provided	71% (of those rating it acceptable)		
It's good because this should help get even better service improvements because companies will try harder	56% (of those rating it acceptable)		
The bill should be fixed and not be open to change as services change	44% (of those rating it unacceptable)		
Uncertainty about how the bill could change each year makes budgeting for it difficult and I don't know if I'll able to afford it	45% (of those rating it unacceptable)		

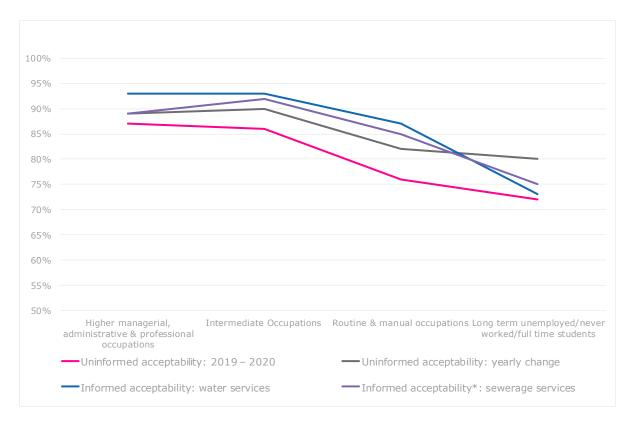
At the uninformed stage, customers who provide an 'unacceptable' / 'completely unacceptable' rating at any of the three uninformed stages are asked an open question about why they provided that rating. The most common response is that the bill is already too expensive as it is / they already struggle to pay the bill at the moment (18% of those asked)

Fig1: Total change acceptability and bill range for incentives by Socio Economic Classification:



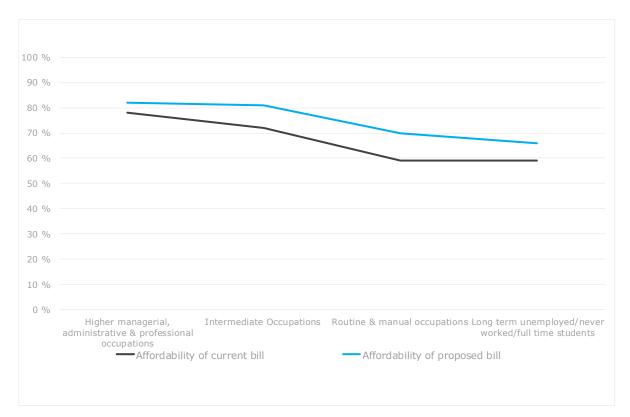
Total change acceptability trends downwards depending on Socio Economic Classification group – with those in higher groups (generally) more likely to find the proposed bills acceptable, and those in lower groups less likely to find the proposed bills acceptable. When looking at bill range acceptability for incentives, the same pattern of declining acceptability is evident.

Fig2: Uninformed acceptability, 2019-20 and yearly change, and informed acceptability for water and sewerage charges:



Uninformed acceptability for the change from 2019 to 2020 is lowest among the long term unemployed / never worked / full time students and those in intermediate occupations. When looking at water services (at the informed level), those in higher managerial, administrative and professional occupations and intermediate occupations are significantly more likely to find the proposed bills acceptable than those who are long term unemployed / never worked / students.

Fig3: Affordability and Priority Services Register by Socio Economic Classification:



Affordability of both the current bill and the proposed bill are relatively consistent across each Socio Economic Classification group – although those who are long term unemployed, never worked or are full time students are less likely to find the proposed bill affordable.





Sample profile: Anglian Water (509 interviews)

Demographics	Number of respondents		
G	ender		
Male	245		
Female	264		
Prefer to self-describe	0		
	Age		
16-29	16		
30-44	103		
45-59	168		
60-74	144		
75+	78		
Hous	ehold size		
Live alone	127		
2	234		
3	73		
4	58		
5+	17		
Prefer not to say	0		
Anyone in the household with disa	abilities / conditions / recent life event		
Yes	194		
No	296		
Prefer not to say	19		
SEC			
Higher managerial, administrative & professional	223		
occupations	223		
Intermediate Occupations	114		
Routine & manual occupations	127		
Not applicable Long term unemployed/never	45		
worked/student	43		
Housel	nold income		
Up to £20,000	134		
£20,000 - £29,999	112		
£30,000 - £39,999	69		
£40,000 - £49,999	57		
£50,000 - £74,999	42		
£75,000+	27		
Prefer not to say	62		

Questionnaire

CC Water PR19 DD Research



Client name:	CC Water
Project name:	PR19 Draft Determination Research
Job number:	5540
Methodology:	ONLINE/ CAPI
Version	12

Notes on this document

- Instructions in CAPS are for computer programming
- Instructions in *italics* are for telephone interviewers
- **Bold** or <u>underlined</u> words are for emphasis within a question
- Different question types have different numbers:
 - o Screener questions are labelled S01, S02, S03 etc.
 - o Main survey questions are labelled Q01, Q02, Q03 etc.
 - Further demographic / classification questions are labelled C01, C02, C03 etc.
 - Number codes are included on each question for data processing purposes

Introduction

All Respondents:

This research is being carried out by DJS Research Ltd on behalf of the <u>Consumer Council</u> <u>for Water</u> which is the consumer organisation working on behalf of customers of the water companies in England and Wales. The aim of the research is to find out what people think about plans for their [water and sewerage / water] company's services for 2020-2025 and how much they will cost.

You will need to know which water company or companies provide your water and sewerage services in order to complete this survey. This can be found on your current water and sewerage bill(s) and so it would be ideal if you could have your water and sewerage bill to hand.

Before you begin, we want to tell you that every five years, water and sewerage companies write a business plan setting out how they will meet drinking water, sewerage and environmental quality standards and deliver high quality customer service.

Ofwat (the regulator for the water industry), reviews each plan and sets investment and service levels, and the prices that companies can charge their customers for these services. This is your opportunity to have your say on proposals for your company's service levels and bills before Ofwat finalises them.

Please be assured that any answer you give will be treated in confidence in accordance with the Code of Conduct of the Market Research Society and none of your comments will be attributed to you personally. Any personal information we ask for is purely to classify your answers and will not be passed back to the Consumer Council for Water or any third parties for any marketing or sales purposes.

This survey should take no more than 15 minutes to complete.

Should you have any questions about the research please contact: Matt Prince at mprince@disresearch.com

ABOUT YOU

Q01.

Base: All respondents

Are you solely or jointly responsible for paying the water and sewerage bill?

SINGLE RESPONSE

Code	Answer list	Scripting notes	Routing
1	Yes		
2	No, I am not responsible for paying		CLOSE
	the bill		

Q02.

Base: All respondents

Please tell us which water company provides your water supply...

Code	Answer list	Scripting notes	Routing
1	Anglian Water		
2	Dee Valley Water		
3	Dŵr Cymru (Welsh Water)		
4	Northumbrian Water		
5	Hafren Dyfrdwy		
6	Severn Trent Water		
7	Southern Water		
8	South West Water		
9	Thames Water		
10	United Utilities		
11	Wessex Water		
12	Yorkshire Water		
13	Affinity Water (Central)		
14	Affinity Water (East)		
15	Affinity Water (South East)		
16	Bristol Water		
17	Cambridge Water		
18	Essex and Suffolk Water		
19	Hartlepool Water		
20	Portsmouth Water		
21	Bournemouth Water		
22	South East Water		
23	South Staffordshire Water		
24	Sutton & East Surrey Water		
80	Other		THANK & CLOSE
85	Don't know		THANK & CLOSE

Q03.

Base: All respondents coding Q02/2, 5 or 6

And in which of the following do you live?

SINGLE RESPONSE

Code	Answer list	Scripting notes	Routing
1	Wrexham		
2	Powys		
3	Chester		

DP: Auto recode Q02 answer as follows: If Q03/1 or 2, code answer to Q02 as Hafren Dyfrdwy. If Q03/3 code answer to Q02 as Severn Trent.

Q04.

Base: All respondents

And please tell us which water company provides your sewerage service... IF CUSTOMER HAS SEPTIC TANK OR STATES 'OTHER' THANK AND CLOSE SINGLE RESPONSE

Code	Answer list	Scripting notes	Routing
1	Anglian Water	Q02/1,13,14,17,18	
2	Dŵr Cymru (Welsh Water)	(Q02/3) or (Q03/1)	
3	Northumbrian Water	Q02/4,19	
4	Hafren Dyfrdwy	Q02/5	
5	Severn Trent Water	Q02/6,23	
6	Southern Water	Q02/7,15,20,21,22,24	
7	South West Water	Q02/8	
8	Thames Water	Q02/9,13,14,18,22,24	
9	United Utilities	Q02/10	
10	Wessex Water	Q02/11,16,21	
11	Yorkshire Water	Q02/12	
12	I have a septic tank		THANK & CLOSE
80	Other		THANK & CLOSE
85	Don't know		THANK & CLOSE

INFO1.

Base: All respondents

If your water supply and sewerage services are provided by two different companies, please bear this in mind when giving your responses.

INFO PAGE

Q05.

Base: All respondents

Are you currently charged for water through a water meter?

Code	Answer list	Scripting notes	Routing
1	Yes		
2	No		GO TO Q07
85	Don't know/ can't say		GO TO Q07

Q06.

Base: All respondents who are charged through a water meter (Q03c/1)

Why do you have a water meter installed at your home? *Please choose one answer only* **SINGLE RESPONSE**

Code	Answer list	Scripting notes	Routing
1	It was already installed when I moved		
	in		
2	I asked for one to be installed		
3	I had no choice – the company fitted it		
	after I moved in		
80	Other (please specify)	OPEN TEXT BOX	
85	Don't know/ can't say		

Q07.

Base: All respondents

Please select the gender which you most identify yourself with...

SINGLE RESPONSE

Code	Answer list	Scripting notes	Routing
1	Male		
2	Female		
3	Prefer to self describe as (Please write in)		
86	Prefer not to say		

Q08.

Base: All respondents

And which of the following age groups do you fall into?

SINGLE RESPONSE

Code	Answer list	Scripting notes	Routing
1	16-29		
2	30-44		
3	45-59		
4	60-74		
5	75+ years old		
86	Prefer not to say		

Q09.

Base: All respondents

Are you retired? Please choose one answer only

Code	Answer list	Scripting notes	Routing
1	Yes		
2	No		
3	Refused		

Q010.

Base: All respondents

Please answer the next set of questions based on your current job. If you're currently not working or are retired, please base your answers on your last job.

Do you (did you) work as an employee or are you (were you) selfemployed?

SINGLE RESPONSE

Code	Answer list	Scripting notes	Routing
1	Employee		GO TO Q11
2	Self-employed with employees		GO TO Q12
3	Self-employed/freelance without		GO TO Q14
	employees		
4	Not applicable - Long term		GO TO Q15
	unemployed/never worked		
5	Not applicable - Full time student		GO TO Q15

Q011.

Base: All code 1 (employees) at Q10 (Q10/1)

How many people work (worked) for your employer at the place where you work (worked)?

SINGLE RESPONSE

Code	Answer list	Scripting notes	Routing
1	1-24		GO TO Q13
2	25 or more		GO TO Q13

Q012.

Base: All code 2 (self-employed with employees) at Q10 (Q10/2)

How many people do (did) you employ?

SINGLE RESPONSE

Q013. Code	Answer list	Scripting notes	Routing
1	1-24		GO TO Q13
2	25 or more		GO TO Q13

Q014.

Base: All code 1/2 (employees / self-employed with employees) at Q10 (Q10/1_2)

Do (did) you supervise the work of other employees on a day to day basis? (e.g. a supervisor, manager or foreman responsible for overseeing the work of other employees on a day to day basis)

Code	Answer list	Scripting notes	Routing
1	Yes		GO TO Q14
2	No		GO TO Q14

Q015.

Base: All code 1/2/3 (employees / self-employed with employees / self-employed without employees) at Q10 (Q10/1_3)

What do you do for work? If you are not working now, what did you do in your last job?

SINGLE RESPONSE

CAPI ONLY: INTERVIEWER, IF RESPONDENT REFUSES READ OUT: I would like to reassure you that this information is only being collected to make sure we have a good mix of people included in the survey, it will not be used for any other purpose. On this basis would you be happy to tell me about the sort of work you do, or if you're not working now, what you did in your last job?

Code	Answer list	Scripting notes	Routing
1	Modern professional occupations such as: teacher – nurse – physiotherapist – social worker – welfare officer – artist – musician – police officer (sergeant or above) – software designer		
2	Clerical and intermediate occupations such as: secretary, personal assistant – clerical worker – office clerk – call centre agent – nursing auxiliary – nursery nurse		
3	Senior managers or administrators (usually responsible for planning, organising and co-ordinating work, and for finance) such as: finance manager – chief executive		
4	Technical and craft occupations such as: motor mechanic – fitter – inspector – plumber – printer – tool maker – electrician – gardener – train driver		
5	Semi-routine manual and service occupations such as: postal worker – machine operative – security guard – caretaker – farm worker – catering assistant – receptionist – sales assistant		
6	Routine manual and service occupations such as: HGV driver – van driver – cleaner – porter – packer – sewing machinist – messenger – labourer – waiter/waitress – bar staff		
7	Middle or junior managers such as: office manager – retail manager – bank manager – restaurant manager – warehouse manager – publican		
8	Traditional professional occupations such as: accountant solicitor - medical practitioner - scientist -		

	civil/mechanical engineer	
86	Refused	THANK AND CLOSE

DP NOTE: IF QUOTAS NOT MET SHOW FOLLOWING SCREEN

Thank you for your answers. Today we're looking for certain types of people to answer our survey. Unfortunately, this means we are unable to continue.

Please click the 'Finish Survey' button to complete the survey

Q016.

All respondents

How much do you agree or disagree that the water and sewerage charges that you pay for are affordable to you?

SINGLE RESPONSE

Code	Answer list	Scripting notes	Routing
1	Strongly agree		
2	Tend to agree		
3	Neither agree/nor disagree		
4	Tend to disagree		
5	Strongly disagree		
85	Don't know		

Q017.

All respondents

How much do you currently pay for your water and sewerage services? This can be found on your most recent bill. You should be able to see an amount for water services and a separate amount for sewerage services. Please look at your most recent bill and enter the two amounts in here, then specify how many months the bill covers [DP: Show four open numeric boxes, one for water amount and one for sewerage amount also show two open numeric boxes [MAX 12] one for water bill frequency and one for sewerage bill frequency].

[Only show if Hafren Dyfrdwy customer, Q03/1_2] If the name of your water company has changed in the last 12 months, please think about the last bill you received.

OPEN RESPONSE: NUMERIC. CALCULATE A YEARLY FIGURE FOR WATER AND SEWERAGE USING OPEN BOX VALUES AND FREQUENCY

Code	OPEN TEXT BOX	Scripting notes	Routing
		OPEN NUMERIC BOX	
85	Don't know		
	IF UNKNOWN USE AVERAGE BILL		
	AMOUNT MOVING FORWARD		

If DK coded at Q016: Please note that the average water and sewerage bill is [INSERT AVERAGE BILL FOR WATER COMPANY]. You will be asked a number of questions throughout this survey based on this average yearly bill.

All respondents not code 85 (don't know) at Q16

You've said that your current overall bill is [SHOW FIGURE GIVEN at Q16] – can you confirm that this is for [SHOW NUMBER OF MONTHS ENTERED AT Q16] months? SINGLE RESPONSE

Code	Answer list	Scripting notes	Routing
1	Yes		
2	No - return to previous question to re-		
	enter the amount		

Q019.

All respondents not code 85 (don't know) at Q16

Is this from a bill or is this your best estimate?

SINGLE RESPONSE

Code	Answer list	Scripting notes	Routing
1	From a bill		
2	Best estimate		

UNINFORMED ACCEPTABILITY

INFO2.

Base: WaSC customers only (Q02/1-12 - only include Q2/4 if also coding Q2a/2)

The next set of questions are about proposed changes to your water and sewerage bill from the years 2020 to 2025. You will be shown a number of different figures relating to bill changes. Each of these changes include forecast inflation of 2% a year in line with current Treasury estimates. Please read the information about inflation below before continuing.

Inflation is the rate of increase in prices for goods and services over time and it is included in all utility bills. So, if inflation is 2% in 12 months time, 4 pints of milk which are £1 now will now cost£1.02. Bear in mind that your household income (e.g. wages, benefits, state pensions, etc.) also changes each year. If it keeps up with inflation then, all other things being equal, it will match the increase in the cost of goods and services. If your household income goes up by more than inflation each year, it will generally feel like it is going further. If it doesn't keep up with inflation, it may not feel as though it going as far as it used to.

[CAPI ONLY] Please note, if you would like to refer back to this information at any point, please ask your interviewer.

We would like you to imagine that it is now the year 2020 and you have just received your bill for water and sewerage services. Please answer the following question in terms of how you would feel based on the following...

Last year (2019) your bill was £[pull through with calculation based on current bill and 2020 formula]. It's now 2020, and your bill for the year is £[pull through with calculation based on current bill and 2020 formula].

DP NOTE: AS PER QUESTION INSTRUCTION ONLY SHOW TO WaSCs: ANGLIAN WATER, HAFREN DYFRDWY (POWYS), SEVERN TRENT, SOUTH WEST WATER, SOUTHERN WATER, THAMES WATER, UNITED UTILITIES, WESSEX WATER, YORKSHIRE WATER, WELSH WATER, NORTHUMBRIAN WATER

INFO PAGE

Q020.

Base: WaSC customers only (Q02/1-12 - only include Q2/4 if also coding Q2a/2)

How acceptable or unacceptable to you is the proposed change in your bill from 2019 to 2020? *Please choose one answer only*

SINGLE RESPONSE

Code	Answer list	Scripting notes	Routing
1	Completely acceptable		
2	Acceptable		
3	Unacceptable		
4	Completely unacceptable		
85	Don't know/ can't say		

Q021.

Base: WaSC customers only (Q02/1-12 - only include Q2/4 if also coding Q2a/2)

This screen is now showing how your bill could change each year until 2025.

	2020	2021	2022	2023	2024	/// >	TOTAL CHANGE
Text to be pulled through based on their individual bill amount		£.p	£.p	£.p	£.p		2025 £.p – 2020 £.P

Now, thinking about **how the bill changes each year** from 2020 to 2025, how acceptable or unacceptable is this to you? *Please choose one answer only* **SINGLE RESPONSE**

Code	Answer list	Scripting notes	Routing
1	Completely acceptable		
2	Acceptable		
3	Unacceptable		

4	Completely unacceptable	
85	Don't know/ can't say	

Q022.

Base: WaSC customers only (Q02/1-12 - only include Q2/4 if also coding Q2a/2)

Thinking about the total bill increase/decrease of [INSERT TOTAL CHANGE FIGURE FROM Q20] from 2020 to 2025, how acceptable or unacceptable is this to you?

SINGLE RESPONSE

Please choose one answer only

Code	Answer list	Scripting notes	Routing
1	Completely acceptable		
2	Acceptable		
3	Unacceptable		
4	Completely unacceptable		
85	Don't know/ can't say		

Q023.

Base: All respondents who code 3 or 4 at any of Q19 / Q20 / Q21

You have said that one or more aspects of the bill change are unacceptable to you. Could you say why this is the case?

Please answer in the box below

OPEN RESPONSE

Code	Answer list	Scripting notes	Routing
1		OPEN TEXT BOX	
85	Don't know/ can't say		

INFO3.

Base: WoC customers only (Q02/13-24 and Q03/1)

As you get your water and sewerage services from two different companies, we are going to ask you about the bill for each service separately. When answering these questions, please think about the charge for each service separately – we will ask you about the overall bill for both services later on.

The next set of questions are about proposed changes to your **water** bill from the years 2020 to 2025. You will be shown a number of different figures relating to bill changes. Each of these changes include forecast inflation of 2% a year in line with current Treasury estimates. Please read the information about inflation below before continuing.

Inflation is the rate of increase in prices for goods and services over time and it is included in all utility bills. So, if inflation is 2% in 12 months time, 4 pints of milk which are £1 now will now cost £1.02. Bear in mind that your household income (e.g. wages, benefits, state pensions, etc.) also changes each year. If it keeps up with inflation then, all other things being equal, it will match the increase in the cost of goods and services. If your household income goes up by more than inflation each year, it will generally feel

like it is going further. If it doesn't keep up with inflation, it may not feel as though it going as far as it used to.

[CAPI ONLY] Please note, if you would like to refer back to this information at any point, please ask your interviewer.

Thinking about your household bill for clean **water services**, we would like you to imagine that it is now the year 2020. Please answer the following question in terms of how you would feel based on the following...

Last year (2019) your bill was £[pull through with calculation based on current bill and 2020 formula]. It's now 2020, and your water bill for the year is £[pull through with calculation based on current bill and 2020 formula].

DP NOTE: AS PER QUESTION INSTRUCTION ONLY SHOW TO WoCs: AFFINITY WATER, BRISTOL WATER, CAMBRIDGE WATER, HAFREN DYFRDWY (WREXHAM), HARTLEPOOL WATER, PORTSMOUTH WATER, BOURNEMOUTH WATER, SOUTH EAST WATER, SOUTH STAFFORDSHIRE WATER, SUTTON & EAST SURREY WATER, ESSEX AND SUFFOLK WATER

INFO PAGE

Q024.

Base: WoC customers only (Q02/13-24 and Q03/1)

How acceptable or unacceptable to you is the proposed change in your water bill from 2019 to 2020? *Please choose one answer only*

SINGLE RESPONSE

Code	Answer list	Scripting notes	Routing
1	Completely acceptable		
2	Acceptable		
3	Unacceptable		
4	Completely unacceptable		
85	Don't know/ can't say		

Q025.

Base: WoC customers only (Q02/13-24 and Q03/1)

This screen is now showing how your household bill for **water** could change each year until 2025.

	2020	2021	2022	2023	2024	/11/5	TOTAL CHANGE
Text to be pulled through based on their water bill amount		£.p	£.p	£.p	£.p		2025 £.p – 2020 £.P

Now, thinking about **how the water bill changes each year**, from 2020 to 2025, how acceptable or unacceptable is this to you? *Please choose one answer only*SINGLE RESPONSE

Code	Answer list	Scripting notes	Routing
1	Completely acceptable		
2	Acceptable		
3	Unacceptable		
4	Completely unacceptable		
85	Don't know/ can't say		

Q026.

Base: WoC customers only (Q02/13-24 and Q03/1)

Thinking about the water bill increase/decrease of [INSERT TOTAL CHANGE FIGURE FROM Q24] from 2020 to 2025, how acceptable or unacceptable is this to you? Please choose one answer only

SINGLE RESPONSE

Code	Answer list	Scripting notes	Routing
1	Completely acceptable		
2	Acceptable		
3	Unacceptable		
4	Completely unacceptable		
85	Don't know/ can't say		

INFO4.

Base: WoC customers only (Q02/13-24 and Q03/1)

Now, thinking just about the **sewerage** part of your bill, we would like you to imagine that it is now the year 2020. Please answer the following question in terms of how you would feel based on the following...

Last year (2019) your sewerage bill was £[pull through with calculation based on current bill and 2020 formula]. It's now 2020, and your sewerage bill for the year is £[pull through with calculation based on current bill and 2020 formula].

DP NOTE: AS PER QUESTION INSTRUCTION ONLY SHOW TO WoCs FOR THEIR SEWERAGE COMPANY: THAMES WATER, ANGLIAN WATER, SOUTHERN WATER, WESSEX WATER, WELSH WATER, NORTHUMBRIAN WATER, SEVERN TRENT INFO PAGE

Q027.

Base: WoC customers only (Q02/13-24 and Q03/1)

How acceptable or unacceptable to you is the proposed change in your sewerage bill from 2019 to 2020? *Please choose one answer only*

Q028. Code	Answer list	Scripting notes	Routing
1	Completely acceptable		

2	Acceptable	
3	Unacceptable	
4	Completely unacceptable	
85	Don't know/ can't say	

Q029.

Base: WoC customers only (Q02/13-24 and Q03/1)

This screen is now showing how your household bill for **sewerage** could change each year until 2025.

	2020	2021	2022	2023	2024	71175	TOTAL CHANGE
Text to be pulled through based on their sewerage bill amount		£.p	£.p	£.p	£.p		2025 £.p – 2020 £.P

Now, thinking about **how the sewerage bill changes each year**, from 2020 to 2025, how acceptable or unacceptable is this to you? *Please choose one answer only* **SINGLE RESPONSE**

Code	Answer list	Scripting notes	Routing
1	Completely acceptable		
2	Acceptable		
3	Unacceptable		
4	Completely unacceptable		
85	Don't know/ can't say		

Q030.

Base: WoC customers only (Q02/13-24 and Q03/1)

Thinking about the sewerage bill increase/decrease of [INSERT TOTAL CHANGE FIGURE FROM Q27] from 2020 to 2025, how acceptable or unacceptable is this to you? Please choose one answer only

SINGLE RESPONSE

Code	Answer list	Scripting notes	Routing
1	Completely acceptable		
2	Acceptable		
3	Unacceptable		
4	Completely unacceptable		
85	Don't know/ can't say		

INFO5.

Base: WoC customers only (Q02/13-24 and Q03/1)

You have just said how acceptable the water and sewerage parts of your bill will be to you. Now, we would like you to think about what your **combined water and sewerage** bill will look like and we would like you to imagine the following...

Last year (2019) your bill was $\pounds[\text{pull through with calculation based on current bill and 2020 formula}]$. It's now 2020, and your water and sewerage bill for the year is $\pounds[\text{pull through with calculation based on current bill and 2020 formula}]$.

DP NOTE: AS PER QUESTION INSTRUCTION ONLY SHOW TO WoCs

INFO PAGE

Q031.

Base: WoC customers only (Q02/13-24 and Q03/1)

How acceptable or unacceptable to you is the proposed change in your combined water and sewerage bill from 2019 to 2020? *Please choose one answer only*SINGLE RESPONSE

Code	Answer list	Scripting notes	Routing
1	Completely acceptable		
2	Acceptable		
3	Unacceptable		
4	Completely unacceptable		
85	Don't know/ can't say		

Q032.

Base: WoC customers only (Q02/13-24 and Q03/1)

This screen is now showing how your combined household bill for **water and sewerage** could change each year until 2025.

	2020	2021	2022	2023	2024	2025	TOTAL CHANGE
Text to be pulled through based on their individual bill amount		£.p	£.p	£.p	£.p	£.p	2025 £.p – 2020 £.P

Now, thinking about **how the combined bill for water and sewerage changes each year**, from 2020 to 2025, how acceptable or unacceptable is this to you? *Please choose one answer only*

Code	Answer list	Scripting notes	Routing
1	Completely acceptable		
2	Acceptable		
3	Unacceptable		

4	Completely unacceptable		
85	Don't know/ can't say	_	

Q033.

Base: WoC customers only (Q02/13-24 and Q03/1)

Thinking about the total bill increase/decrease of [INSERT TOTAL CHANGE FIGURE FROM Q30] from 2020 to 2025, how acceptable or unacceptable is this to you? Please choose one answer only

SINGLE RESPONSE

Q034. Code	Answer list	Scripting notes	Routing
1	Completely acceptable		
2	Acceptable		
3	Unacceptable		
4	Completely unacceptable		
85	Don't know/ can't say		

Q035.

Base: All respondents who code 3 or 4 at any of Q29 / Q30 / Q31

You've said that one or more aspects of the bill change are unacceptable to you. Could you say why this is the case?

Please answer in the box below

OPEN RESPONSE

Code	Answer list	Scripting notes	Routing
1		OPEN TEXT BOX	
85	Don't know/ can't say		

INFORMED ACCEPTABILITY

INFO6.

Base: All respondents

Now we are going to show you how your water and sewerage services could change from 2020 to 2025. We would like to know how acceptable or unacceptable the proposed service changes are to you.

So, the next questions are about the **services** provided by **<WaSCs**: **ANSWER GIVEN AT** Q2 > / **<WoCs**: **ANSWER GIVEN AT** Q2 which provides your water supply and **ANSWER GIVEN AT** Q4 which provides your sewerage services>.

When answering questions, please bear in mind that because you are charged for two services i.e. for water and for sewerage, you will be asked to consider these individually as there are different service levels and prices for each.

The information on the following pages shows the different water services provided by [ANSWER GIVEN AT Q2], and what they plan to improve or maintain between 2020 and 2025. Please note that the investment details shown are a snapshot of the proposals; if there is no detail shown it doesn't mean that the company isn't investing in that area.

The table also shows the total price change starting with the 2020 bill through to 2025, including inflation. When considering the price please bear in mind that your household income and inflation will also change over the next 5 years.

INFO PAGE

Q036.

Base: All respondents

DP: SHOWCARD A [WATER SUPPLY PLANS FOR 2020-2025]

	2020	2021	2022	2023	2024	2025
Text to be pulled through based on their individual water bill amount	£.p	£.p	£.p	£.p	£.p	£.p

Bearing in mind the investment and service levels that go with this, how acceptable or unacceptable do you think the proposed price changes are for the **water** services? *Please choose one answer only*

SINGLE RESPONSE

Code	Answer list	Scripting notes	Routing
1	Completely acceptable		
2	Acceptable		
3	Unacceptable		
4	Completely unacceptable		
85	Don't know/ can't say		

Q037.

Base: All respondents who code 3 or 4 at Q33

What are the two main reasons that you feel the proposals for your water services are unacceptable?

Please choose up to two answers only

MULTI RESPONSE UP TO A MAXIMUM OF TWO, ROTATE LIST

Code	Answer list	Scripting notes	Routing
1	Already too expensive/it will still be too		
	expensive		
2	Company profits too high		
3	Generally, expect bigger service		
	improvements		
4	Companies should pay for service		
	improvements out of their profits		
5	I expect better improvements for these		
	prices		
6	The plan is poor value for money		
7	Compared to energy prices it is more		
	expensive		

8	I am dissatisfied with current services & expected greater improvements	
9	Because of the price increases	ONLY SHOW IF BILL INCREASES
10	Their plans don't focus on the right services	
11	I expect better improvements for these prices because Dŵr Cymru Welsh Water has no shareholders and therefore there should be more money to re-invest in the services	ONLY SHOW TO Q02/3 [WELSH WATER]
12	I won't be able to afford this	
13	I don't trust them to make these service improvements	
80	Other 1 – (please specify)	OPEN TEXT BOX, FIXED
81	Other 2 – (please specify)	OPEN TEXT BOX, FIXED
85	Don't know/ can't say	EXCLUSIVE, FIXED

Q038.

Base: All respondents who code 1 or 2 at Q33

What are the two main reasons that you feel the proposals for your water supply are acceptable?

Please choose up to two answers only

MULTI RESPONSE UP TO A MAXIMUM OF TWO. ROTATE LIST

Code	Answer list	Scripting notes	Routing
1	The plan is good value for money		
2	Compared to energy prices it's cheaper		
3	Their plans seem to focus on the right services		
4	The company provides a good service now and it looks as if it will continue		
5	I support what they are trying to do in the long term		
6	There is little or no change to my bill		
7	I don't really understand it but I trust them to do what's best for customers		
8	I have been dissatisfied with the service recently but ampleased that they are making improvements		
9	Because of the price decreases	ONLY SHOW IF BILL DECREASES	
80	Other 1 – (please specify)	OPEN TEXT BOX, FIXED	
81	Other 2 – (please specify)	OPEN TEXT BOX, FIXED	
85	Don't know/ can't say	EXCLUSIVE, FIXED	

INFO6.

Base: All respondents

The following pages show the different sewerage services provided by [ANSWER GIVEN AT Q4], and what they plan to improve or maintain between 2020 and 2025. Please note that the investment details shown are a snapshot of the proposals; if there is no detail shown it doesn't mean that the company isn't investing in that area.

The table also shows the total price change starting with the 2020 bill through to 2025, including inflation. When considering the price please bear in mind that your household income and inflation will also change over the next 5 years.

INFO PAGE

Q039.

Base: All respondents

DP: SHOWCARD B [WATER SEWERAGE & OTHER SERVICES PLANS FOR 2020-2025]

	2020	2021	2022	2023	2024	2025
Text to be pulled through based on their individual sewerage bill amount	£.p	£.p	£.p	£.p	£.p	£.p

Bearing in mind the investment and service levels that go with this, how acceptable or unacceptable do you think the proposed price changes are for **sewerage** services? *Please choose one answer only*

SINGLE RESPONSE

Code	Answer list	Scripting notes	Routing
1	Completely acceptable		
2	Acceptable		
3	Unacceptable		
4	Completely unacceptable		
85	Don't know/ can't say		

Q040.

Base: All respondents who code 3 or 4 at Q36

What are the two main reasons that you feel the proposals for your sewerage services are unacceptable?

Please choose up to two answers only

MULTI RESPONSE UP TO A MAXIMUM OF TWO, ROTATE LIST

Code	Answer list	Scripting notes	Routing
1	Already too expensive/it will still be		
	too expensive		
2	Company profits too high already		
3	Generally, expect bigger service		

	improvements	
4	The company should be investing in their services as well as customers	
5	I expect better improvements for these prices	
6	The plan is poor value for money	
7	Compared to energy prices it is more expensive	
8	I am dissatisfied with current services & expected greater improvements	
9	Because of the price increases	ONLY SHOW IF BILL INCREASES
10	Their plans don't focus on the right services	
11	I won't be able to afford this	
12	I don't trust them to make these service improvements	
80	Other 1 – (please specify)	OPEN TEXT BOX, FIXED
81	Other 2 – (please specify)	OPEN TEXT BOX, FIXED
85	Don't know/ can't say	EXCLUSIVE, FIXED

Q041.

Base: All respondents who code 1 or 2 at Q36

What are the two main reasons that you feel the proposals for your sewerage services are acceptable?

Please choose up to two answers only

MULTI RESPONSE UP TO A MAXIMUM OF TWO. ROTATE LIST

Code	Answer list	Scripting notes	Routing
1	The plan is good value for money		
2	Compared to energy prices it's cheaper		
3	Their plans seem to focus on the right things		
4	The company provide a good service now and it looks as if it will continue		
5	I support what they are trying to do in the long term		
6	There is little or no change to my bill		
7	I don't really understand it but I trust them to do what's best for customers		
8	I have been dissatisfied with the service recently but ampleased that they are making improvements		
9	Because of the price increases	ONLY SHOW IF BILL INCREASES	
80	Other 1 - (please specify)	OPEN TEXT BOX, FIXED	
81	Other 2 – (please specify)	OPEN TEXT BOX, FIXED	
85	Don't know/ can't say	EXCLUSIVE, FIXED	

INFO7.

Base: All respondents

WaSCs only

Now you have seen all the proposed service changes for your water and sewerage services, we want to tell you that there are also some service changes relating to customer services and other specific services that need to be taken into account.

WoCs only

Now you have seen all the proposed service changes for your water and sewerage services, we want to tell you that there are also some service changes relating to customer services and other specific services that need to be taken into account.

All respondents

Changes to these services are shown on the following pages.

INFO PAGE

Q042.

Base: All respondents

DP: SHOWCARD C [OTHER SERVICES FOR 2020-2025] ALONG WITH PRICE CHANGES

FOR 2020-2025

Please review the proposed price changes for the combined water and sewerage bill.

	2020	2021	2022	2023	2024	2025
Text to be pulled through based on their individual bill amount	£.p	£.p	£.p	£.p	£.p	£.p

Bearing in mind the investment and service levels that go with this, how acceptable or unacceptable do you think the proposed price changes are for water and sewerage services?

Please choose one answer only

SINGLE RESPONSE

Code	Answer list	Scripting notes	Routing
1	Completely acceptable		
2	Acceptable		
3	Unacceptable		
4	Completely unacceptable		
85	Don't know/ can't say		

Q043.

Base: All respondents who code 3 or 4 at Q39

What are the two main reasons that you feel the proposals for your water and sewerage services are unacceptable?

Please choose up to two answers only

MULTI RESPONSE UP TO A MAXIMUM OF TWO. ROTATE LIST

Code	Answer list	Scripting notes	Routing
1	Already too expensive/it will still be		
	too expensive		
2	Company profits too high already		
3	Generally, expect bigger service		
	improvements		
4	The company should be investing in		
	their services as well as customers		
5	I expect better improvements for		
	these prices		
6	The plan is poor value for money		
7	Compared to energy prices it is more		
	expensive		
8	I am dissatisfied with current services		
	and expected greater improvements		
80	Other 1 – (please specify)	OPEN TEXT BOX,	
		FIXED	
81	Other 2 – (please specify)	OPEN TEXT BOX,	
		FIXED	
85	Don't know/ can't say	EXCLUSIVE, FIXED	

Q044.

Base: All respondents who code 1 or 2 at Q39

What are the two main reasons that you feel the proposals for your water and sewerage services are acceptable?

Please choose up to two answers only

MULTI RESPONSE UP TO A MAXIMUM OF TWO. ROTATE LIST

Code	Answer list	Scripting notes	Routing
1	The plan is good value for money		
2	Compared to energy prices it's cheaper		
3	Their plans seem to focus on the right things		
4	The company provide a good service now and it looks as if it will continue		
5	I support what they are trying to do in the long term		
6	There is little or no change to my bill		
7	I don't really understand it but I trust them to do what's best for customers		
8	I have been dissatisfied with the service recently but ampleased that they are making improvements		
80	Other 1 – (please specify)	OPEN TEXT BOX, FIXED	
81	Other 2 – (please specify)	OPEN TEXT BOX, FIXED	

Q045.

Base: All WaSC respondents (Q02/1_12)

	2020	2021	2022	2023	2024	2025
Text to be pulled through based on their individual bill amount	£.p	£.p	£.p	£.p	£.p	£.p

How much do you agree or disagree that the proposed water and sewerage charges from 2020 to 2025 are affordable to you?

Please choose one answer only

SINGLE RESPONSE

Code	Answer list	Scripting notes	Routing
1	Strongly agree		
2	Tend to agree		
3	Neither agree nor disagree		
4	Tend to disagree		
5	Strongly disagree		
85	Don't know		

Q046.

Base: All WoC respondents (Q02/13_24 OR Q03/1)

	2020	2021	2022	2023	2024	2025
Text to be pulled through based on their total bill amount	£.p	£.p	£.p	£.p	£.p	£.p

How much do you agree or disagree that the proposed **combined water and sewerage charges** (i.e. your total bill amount) from 2020 to 2025 are affordable to you? *Please choose one answer only*

SINGLE RESPONSE

Code	Answer list	Scripting notes	Routing
1	Strongly agree		
2	Tend to agree		
3	Neither agree nor disagree		
4	Tend to disagree		
5	Strongly disagree		
85	Don't know		

ODI Section

Q047.

Base: All WaSC respondents (Q01/12)

We have just shown you the baseline service plan and charges proposed for your water and sewerage services from 2020 to 2025.

Sometimes, the level of service customers get is different to this baseline plan. It could be lower than in the plan, for example, because extreme weather affected water supplies or caused flooding, or the service level could end up being better because new technology means the company has become more efficient. By 2022, it will be clear whether your company is providing a service which is better or worse than planned, and your bill could change to reflect this.

SHOWCARD D

If [insert water company from Q02/1-12] **did not meet any of these service levels**, and gave you notably lower service levels than in their plan, your annual water and sewerage bill from 2022 onwards, including inflation, would go down by up to £xxx.

On the other hand, if [insert water company from Q02/1-12] exceeds all of these service levels to give you notably better service levels than in their plan, your annual water and sewerage bill from 2022, including inflation, would go up, by up to £xxx.

In practice, it's unlikely that your company would either miss all of it's service level targets, or exceed them all. Experience is that companies miss some, beat others, or are so close to the planned service level that it makes no change to the bill. So it's more likely that your bill would end up being closer to the middle rather than at the bottom of the range ([pull through from bottom]) or at the top ([pull through from top]).

Thinking about this, could you please state how acceptable or unacceptable the potential bill for lower and higher service levels is to you? Please remember that your household income will also change over the five years from 2020 to 2025 – it may change in line with inflation, by less than inflation, or increase by more than inflation.

SINGLE RESPONSE

Q048. Code	Answer list	Scripting notes	Routing
1	Completely acceptable		
2	Acceptable		
3	Unacceptable		
4	Completely unacceptable		
85	Don't know/ can't say		

Q049.

Base: All respondents who code 1-4 at Q044

Why do you say that? Please choose as many of the options below that fit your view MULTI RESPONSE

Code	Answer list	Scripting notes	Routing
1	The bill should be fixed and not be	Only show if coding 3-	
	open to change as services change	4 @ Q44	
2	I disagree that bills should be linked	Only show if coding 3-	
	with service performance	4 @ Q44	
3	The company should be penalised in	Only show if coding 3-	

	other ways if they under achieve on services	4 @ Q44
4	The company should be rewarded in other ways if they over achieve on services	Only show if coding 3- 4 @ Q44
5	It's good that the bill can reflect the level of service provided	Only show if coding 1- 2 @ Q44
6	It's good because this should help get even better service improvements because companies will try harder	Only show if coding 1- 2 @ Q44
7	Uncertainty about how the bill could change each year makes budgeting for it difficult and I don't know if I'll able to afford it	Only show if coding 3- 4 @ Q44
8	Other – please write in	
85	Don't know	

Q050.

Base: All WoC respondents (Q02/13-24 OR Q03/1)

We have already shown you the baseline service plan and charges proposed for your water services starting from the next bill in 2020 through to 2025.

Sometimes, the level of service customers get ends up being different to what has been planned. Performance against targets could end up being worse, for example, because extreme weather affected water supplies or caused flooding, or could end up being better because new technology means the company has become more efficient. By 2022, it will be clear whether your company is providing a service which is better or worse than planned, and your bill could change to reflect this.

SHOWCARD D

If [insert water company from Q02/13-22 or 24 OR Q02a/1] **did not meet any of these service levels**, and gave you notably lower service levels than in their plan, your annual water bill from 2022 onwards, including inflation, would go down by up to £xxx.

On the other hand, if [insert water company from Q02/13-22 or 24 OR Q02a/1] exceeds all of these service levels to give you notably better service levels than in their plan, your annual water bill from 2022, including inflation, would go up by up to £xxx.

In practice, it's unlikely that your company would either miss all of it's service level targets, or exceed them all. Experience is that companies miss some, beat others, or are so close to the planned service level that it makes no change to the bill. So it's more likely that your bill would end up being towards the middle of this range than at the bottom or top.

Thinking about this, could you please state how acceptable or unacceptable this potential range that your bill could fall into is to you as a customer? Please remember that your household income will also change over the five years from 2020 to 2025. If it keeps up with inflation it should match the increase in cost of goods and services over time.

TEXT FOR SOUTH STAFFORDSHIRE WATER CUSTOMERS ONLY (Q02/23)

If South Staffordshire Water did not meet any of these service levels, and gave you notably lower service levels than in their plan, your water bill, including inflation, could go down. On the other hand, if they exceeded all of these service levels and gave you notably better service levels than in their plan, your water bill could go up to reflect this higher level of service. Your bill could increase by up to £2.50 a year, and go down by up to £3 a year

However, South Staffordshire Water propose to keep their water bills the same from 2020 to 2025 and apply any difference in the bills they could have charged from 2026 onwards – which will depend on how good their service performance was from 2020-2025. So from 2020-2025, the average household water bill will be unchanged, regardless of performance and the effect of inflation, at £xxx

Thinking about this, could you please state how acceptable or unacceptable this is to you?

SINGLE RESPONSE

Code	Answer list	Scripting notes	Routing
1	Completely acceptable		
2	Acceptable		
3	Unacceptable		
4	Completely unacceptable		
85	Don't know/ can't say		

Q051.

Base: All respondents who code 1-4 at Q046

Why do you say that? Please choose as many of the options below that fit your view

MULTI RESPONSE

Code	Answer list	Scripting notes	Routing
1	The bill should be fixed and not be open to change as services change	Only show if coding 3-4 @ Q46	
2	I disagree that bills should be linked with service performance	Only show if coding 3-4 @ Q46	
3	The company should be penalised in other ways if they under achieve on services	Only show if coding 3-4 @ Q46	
4	The company should be rewarded in other ways if they over achieve on services	Only show if coding 3-4 @ Q46	
5	It's good that the bill can reflect the level of service provided	Only show if coding 1- 2 @ Q46	
6	It's good because this should help get even better service improvements because companies will try harder	Only show if coding 1- 2 @ Q46	
7	Uncertainty about how the bill could change each year makes budgeting for it difficult and I don't know if I'll able to afford it	Only show if coding 3- 4 @ Q46	
8	I'd worry that saving up all these bill	Only show if code 23	

9	changes until 2026 might have a big effect on the bill I'd prefer the bill to be flat for a few years, and for it to change from 2026 onwards than for it to change each year	@ Q03 (South Staffs Water)Only show if code 23@ Q03 (South Staffs Water)	
86	Other – please write in		
85	Don't know		

Q052.

Base: All WoC respondents (Q02/13-24 OR Q03/1)

We have already shown you the baseline service plan and charges proposed for your sewerage starting from your bill in 2020 through to 2025.

Sometimes, the level of service customers get ends up being different to what has been planned. Performance against targets could end up being worse, for example, because extreme weather affected water supplies or caused flooding, or could end up being better because new technology means the company has become more efficient. By 2022, it will be clear whether your company is providing a service which is better or worse than planned, and your bill could change to reflect this.

SHOWCARD D - VISUAL EXAMPLE HERE

If [insert sewerage company from Q03] **did not meet any of these service levels**, and gave you notably lower service levels than in their plan, your annual sewerage bill from 2022 onwards, including inflation, would go down by up to £xxx.

On the other hand, if [insert sewerage company from Q03] exceeds all of these service levels to give you notably better service levels than in their plan, your annual sewerage bill from 2022, including inflation, would go up by up to £xxx.

In practice, it's unlikely that your company would either miss all of it's service level targets, or exceed them all. Experience is that companies miss some, beat others, or are so close to the planned service level that it makes no change to the bill. So, it's more likely that your bill would end up being towards the middle of this range than at the bottomor top.

Thinking about this, could you please state how acceptable or unacceptable this potential range that your bill could fall into is to you as a customer? Please remember that your household income will also change over the five years from 2020 to 2025. If it keeps up with inflation it should match the increase in cost of goods and services over time.

Code	Answer list	Scripting notes	Routing
1	Completely acceptable		
2	Acceptable		
3	Unacceptable		
4	Completely unacceptable		
85	Don't know/ can't say		

Q053.

Base: All respondents who code 1-4 at Q048

Why do you say that? Please choose as many of the options below that fit your view MULTI RESPONSE

Code	Answer list	Scripting notes	Routing
1	The bill should be fixed and not be	Only show if coding 3-	
	open to change as services change	4 @ Q48	
2	I disagree with linking bills to	Only show if coding 3-	
	company service performance	4 @ Q48	
3	The company should be penalised in	Only show if coding 3-	
	other ways if they under achieve on	4 @ Q48	
	services		
4	The company should be rewarded in	Only show if coding 3-	
	other ways if they over achieve on	4 @ Q48	
	services		
5	It's good that the bill can reflect the	Only show if coding 1-	
	level of service provided	2 @ Q48	
6	It's good because this should help get	Only show if coding 1-	
	even better service improvements as	2 @ Q48	
	companies will try harder		
7	Uncertainty about how the bill could	Only show if coding 3-	
	change each year makes budgeting for	4 @ Q48	
	it difficult and I don't know if I'll able		
	to afford it		
8	I'd worry that saving up all these bill	Only show if code 23	
	changes until 2026 might have a big	@ Q03 (South Staffs	
	effect on the bill	Water)	
9	I'd prefer the bill to be flat for a few	Only show if code 23	
	years, and for it to change from 2026	@ Q03 (South Staffs	
	onwards than for it to change each	Water)	
	year		
86	Other – please write in		
85	Don't know		

Q054.

Base: All respondents

To what extent do you agree or disagree with each of the following statements about inflation and household bills?

Please choose one answer only per statement

SINGLE RESPONSE PER STATEMENT, GRID, RANDOMISE ORDER OF STATEMENTS

Code	Row	Scripting notes	Routing
1	I accept that all my household bills		
	automatically include inflation		
2	Generally, my income doesn't keep up		
	with changes in inflation		
3	Changes in the inflation rate aren't a		
	particular concern for me		
4	I don't think about the effect of		
	inflation on my bills		
5	I know that all of my bills change by		
	inflation over time		
6	I think it's hard to predict what level		
	inflation is going to reach in the next		

Code	Column	Scripting notes	Routing
1	Strongly agree		
2	Tend to agree		
3	Neither agree nor disagree		
4	Tend to disagree		
5	Strongly disagree		

Q055.

85

Base: All respondents

Don't know

few years

And looking ahead, how likely do you think it is that your household income is generally going to keep up with changes in inflation on household bills, food, entertainment etc. over the next 5 years?

Please choose one answer only

SINGLE RESPONSE

Code	Answer list	Scripting notes	Routing
1	Very likely		
2	Fairly likely		
3	Neither likely nor unlikely		
4	Fairly unlikely		
5	Very unlikely		
85	Don't know		

Q056.

Base: All respondents

Why do you say that?

Please answer in the box below

OPEN RESPONSE

Code	Answer list	Scripting notes	Routing
		OPEN TEXT BOX	
85	Don't know		

Q057.

Base: All respondents

Which of the following best describes your financial position? *Please choose one answer only*

Code	Answer list	Scripting notes	Routing
1	I do not have problems paying my water bill		
2	It is difficult to pay my bill but I always pay it on time		
3	It is difficult to pay my bill and I sometimes pay it late		
4	It is difficult to pay my bill and I never		

	pay it on time	
85	Don't know	
86	I would rather not say	

Q058.

Base: All respondents

We would like to make sure that we take account of the views of people of all incomes. Could you tell me which of the following income bands your household falls into? Please take account of the income of all those in the household (before tax and national insurance) and include any pensions, benefits or extra earnings Please choose one answer only

SINGLE RESPONSE

Code	Answer list	Scripting notes	Routing
1	Less than £10,000		
2	£10,000 to £19,999		
3	£20,000 to £29,999		
4	£30,000 to £39,999		
5	£40,000 to £49,999		
6	£50,000 to £74,999		
7	£75,000 to £99,999		
8	£100,000 or more		
85	Don't know		
86	Prefer not to say		

Q059.

Base: All respondents

Including yourself, how many adults, i.e. 18 years or over, are there in your household? And how many children, i.e. under 18 years old and under 5 years, are there in your household?

SINGLE RESPONSE GRID

Code	List	Scripting notes	Routing
1	Adults (i.e. people aged 18 or over)	MINIMUM ONE @ ANSWER LIST	
2	Children aged 6-17		
3	Children aged 0-5		

Code	Answer list	Scripting notes	Routing
1	None		
2	One		
3	Two		
4	Three		
5	Four		
6	Five or more		
86	Prefer not to say		

Q060.

Base: All respondents

Could you please tell me which, if any, of the following disabilities, conditions or life events you or someone in your household may be experiencing? Please choose as many as apply

MULTI RESPONSE

Code	Answer list	Scripting notes	Routing
1	Serious/ Chronic Illness		
2	Poor mobility e.g. physical		
	impairment, restricted movement		
3	Blind/partially sighted/ have a hearing difficulty		
4	Communication/speech difficulties		
5	Have dementia, cognitive impairment, loss of mental capacity (due to injury or illness) or a developmental condition		
6	Have a mental health condition/mental disability or chronic anxiety/depression		
7	Temporarily recovering after being in hospital or having an operation		
8	Recovering after a traumatic event (e.g a bereavement, recent child birth, divorce, loss of job or other stressful event)		
9	Recovering after an accident, injury or serious illness		
10	Living with an alcohol or substance addition/abuse		
11	High water use due to a medical condition (e.g. kidney dialysis, skin conditions etc)		
80	Other (please write in here in as much detail as you are comfortable supplying)		
87	Do not suffer with any disabilities	EXCLUSIVE	
85	Don't know	EXCLUSIVE	
86	Prefer not to say	EXCLUSIVE	

Q061.

Base: All respondents

Are you on your water company's Priority Services Register? Priority services registers hold information about customers' needs for services like large print bills, or passwords, and also so that if there is a problem with their water supply, their supplier will know if they need bottled water, for example for a medical condition or if they can't get to a bottled water station.

Please select one response only

Code	Answer list	Scripting notes	Routing
1	Yes		
2	No		
86	Prefer not to say		

Q062.

Base: All respondents

Have you experienced any issues with the water and sewerage services at your home which have affected your responses to this survey? *Please select one response only Please select one response only*

SINGLE RESPONSE

Code	Answer list	Scripting notes	Routing
1	Yes		
2	No		
86	Prefer not to say		

Q063.

Base: All code 2 at Q058

What were these experiences? *Please select one response only Please select as many as apply*

MULTI RESPONSE

Code	Answer list	Scripting notes	Routing
1	Loss of water supply		
2	Inaccurate bills/meter readings		
3	Poorcustomerservice		
4	Problems with sewerage/drainage		
	services		
	Other - specify		
86	Prefer not to say		

Q064.

Base: All respondents

We are interested to know how easy to understand you found the information you have been presented with today.

Please choose one answer only

SINGLE RESPONSE

Code	Answer list	Scripting notes	Routing
1	Very easy to understand		
2	Quite easy to understand		
3	Quite difficult to understand		
4	Very difficult to understand		
85	Don't know		

Q065.

Base: All respondents saying they don't understand (Q60/3-4)

What didn't you understand? Please provide as much detail as you can. *Please answer in the box below*

OPEN RESPONSE

Code	Answer list	Scripting notes	Routing
		OPEN TEXT BOX	
85	Don't know		

Q066.

Base: All respondents

Do you have any further comments on anything you have read during this survey? Please answer in the box below

OPEN RESPONSE

Q067. Code	Answer list	Scripting notes	Routing
		OPEN TEXT BOX	
85	Don't know		

Q068.

Base: CAPI only

Would you like to receive invitations to take part in future customer research from CCWater?

Please choose one answer only

SINGLE RESPONSE

Code	Answer list	Scripting notes	Routing
1	Yes		
2	No		

Q069.

Base: all respondents

What is your postcode? (Please note: your postcode like all the information you have provided in the questionnaire will remain strictly confidential and will be used for analysis purposes only. If you would prefer, you can provide only the first part of your postcode eq. LS16).

OPEN RESPONSE

Q070. Code	Answer list	Scripting notes	Routing
		OPEN TEXT BOX	
85	Prefer not to say		

Q071.

Base: CAPI only

And finally, have you taken part in research on behalf of your water company in the past year, excluding this survey today?

Please choose one answer only

SINGLE RESPONSE

Code	Answer list	Scripting notes	Routing
1	Yes		
2	No		

THANK YOU FOR YOUR HELP IN THIS RESEARCH

This research was conducted under the terms of the Market Research Society (MRS) code of conduct and is completely confidential. If you would like to confirm the Researchers credentials please call the MRS free on 0500 396999.

We would be grateful if you could provide your name and telephone number for quality control purposes. Please note that these will only be used by our quality control team and will not be passed onto any third parties.

Showcards

Shown at Q033:







Water services



Please think about each of these as a service which is provided to your home, or is available to you as an individual, or which affects the environment in your area all day and every day.

How acceptable or unacceptable are the levels of service you see here?

love every drop anglianwater o

Anglian Water supply 2.2 million Angian water supply 2.2 million households with water services and 2.8 million with sewerage services, through 39,000km of water pipes and 77,000km of sewers and drains.

Anglian's business plan aims to improve the reliability of water supplies by reducing water lost from leads, helping people use less water and improving the network. It will reduce flooding from sewers, improve bathing waters and the water environment. It also aims to get more people aware of and signed up for services such as large print bills, passwords and specific help if their water supply is ever disrupted.

- Anglian Water is investing £5 billion in services from 2020 to 2025
- The average bill will fall by 3% over five years including forecast inflation of 2% each year
- The main service changes are shown to the right

A snapshot of the services which the company provides is shown here. Please note in some cases figures have been rounded up or down.

WATER SERVICES	Service level in 2020	Service level in 2025
Reduce the average time a property is without tap water when something unexpected happens like a burst water main or leak	Average of 11 minutes	Reduce to average 3 minutes per property by 2025
Reduce the amount of water lost due to leaks from water mains and pipes	185 megalitres per day in 2020	Leakage down 8.3% to 169.6 megalitres a day
Help people to use less water	Each person uses an average of 136 litres per day	Reduce to an average of 129 litres a day, 7 litres a day less
Reduce the risk of standpipes or water rationing in a severe drought which might happen once in 200 years	19% of the population at risk in 2020	0% by 2025
Reduce the number of burst water mains a year	126 per 1,000km of water main (4,910 in total)	124 per 1,000km of water main (4,840 in total)
Reduce the number of customer contacts about the taste, smell or colour of tap water	12 contacts per 10,000 population (2,460 a year)	8 contacts per 10,000 population (1,690 a year)
Reduce the number of properties with persistant low water pressure	150 properties	106 properties
Fewer people will get water supplied from just one treatment works; they are at higher risk of water service disruption than those who can be supplied from two or more treatment works	25% supplied from one works (525,000 in total)	14% supplied from one works (308,000 in total)
Better monitoring of the water supply pipe network means that there are fewer public reports of burst water mains	3,480 reports a year	3,060 reports a year
To help wildlife, reduce the amount of water taken from environmentally sensitive rivers for treatment to put into the water supply	Not currently reported	87 megalitres less each year

Shown at 0036:



love every drop anglianwater •









your home, or is available to you as an individual, or which affects the environment in your area all day and every day.

How acceptable or unacceptable are the levels of service you see here?

Anglian Water supply 2.2 million households with water services and 2.8 million with sewerage services, through 39,000km of water pipes and 77,000km of sewers and drains.

Anglian's business plan aims to improve the reliability of water supplies by reducing water lost from leaks, helping people use less water and improving the network. It will reduce flooding from sewers, improve bathing waters and the water environment. It also aims to get more people water of and signed up for services such as large or the blue of the plant of the pl

- print bills, passwords and specific help if their water supply is ever disrupted. Anglian Water is investing £5 billion in services from 2020 to 2025
- The average bill will fall by 3% over five years including forecast inflation of 2% each year
- The main service changes are shown to the right

SEWERAGE SERVICES	Service level in 2020	Service level in 2025
Reduce the number of homes flooded with sewage each year	1.7 homes in 10,000 affected (357 in total)	1.3 homes in 10,000 affected (295 in total)

Keep the number of 55 per 10,000km of 61 per 10,000km of collapsed sewers at sewers (424 in total) sewers (464 in total) a steady level Reduce pollution of rivers, 20 pollution incidents 29 pollution incidents streams etc. so they are per 10.000km sewers per 10,000km sewers clean and safe for wildlife (154 in total) (219 in total)

Reduce sewage flooding of gardens, outbuildings 4,240 occasions a year 3,990 a year, a fall of 6% or public spaces


Increase the number of 33 out of 49 heaches beaches with bathing water with bathing waters rated by the Environment Agency as 'Excellent'

and people

36 out of 49 heaches with bathing waters rated as 'Excellent'



Shown at Q039:



Shown at Q048:

Performance incentives

As the regulator, Ofwat monitors the performance of water companies against their targets. To encourage them to reach their targets, Ofwat instructs companies to develop performance incentives. These are based on;

Missed service level targets → lower bills than the baseline plan

Bills fall where targets are missed and a much lower service is given

Exceeded service level targets → higher bills than the baseline plan

Bills increase where targets are beaten and a much higher service is given